

Information for authors

What should I prepare?

Please note that there is no official poster format. You may use an interactive poster in spite of a static poster, such as a slide show or videos. You may prepare any document (powerpoint slides, videos, images, etc.) you want to be able to present your works in few minutes in front of a webcam. Our advice is to prepare 3 slides describing, the objective of your work, the methodology and the results and to have some more multimedia documents to answer to questions.

How to joint the event?

The event will start by a short introduction at 9:15 (Paris Time). This introduction and the poster sessions will take place on ZOOM at:

https://zoom.us/j/94551614426?pwd=dXdZd3VBdHJBN3VhbXBlSjh3V3crdz09

The networking event (10:30-11:00) will take place on Wonder.me at:

https://www.wonder.me/r?id=e25f4c44-e015-463e-a312-aa544505bb5d

Wonder.me consists in a virtual lobby in which you can start discussion (private visioconference) with some others like in a real lobby. Please have a look to tutorial on: https://www.youtube.com/watch?v=5uiKOKrQ0_4&t=5s

The technical details are available in the following pages.

Connection test on November 15th

On November 15th 9:00 to 10:00, the ZOOM room will be launched for a test. Please connect you to test your connection and test how to join your poster room:


https://zoom.us/j/94551614426?pwd=dXdZd3VBdHJBN3VhbXBlSjh3V3crdz09

Technical Details:

The poster session will take place on ZOOM at:

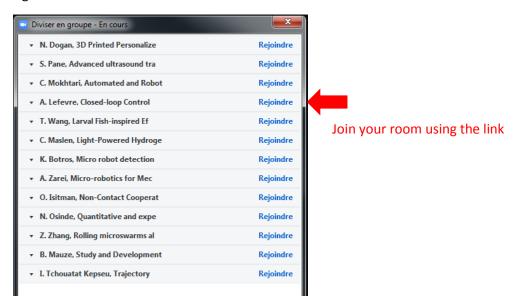
https://zoom.us/j/94551614426?pwd=dXdZd3VBdHJBN3VhbXBlSjh3V3crdz09

When poster session will start, the following slide will be showed on ZOOM (e.g 1st poster session).

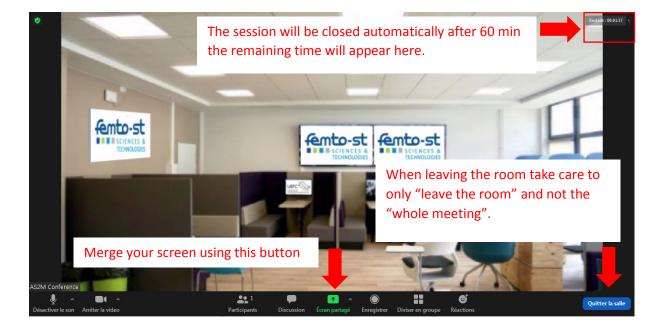


To join your poster room, you have to use the button on the bottom of the zoom windows.

It will open a window similar to the picture below, and you may join your room using the link on the right.



You will arrive in a « zoom conference ». You may merge your screen using fran partage. The poster session will be open for 60 minutes. 2 minutes before the session end, the remaining time will appear at the top right of the windows. You will be redirected to the general room automatically at the end of the session.



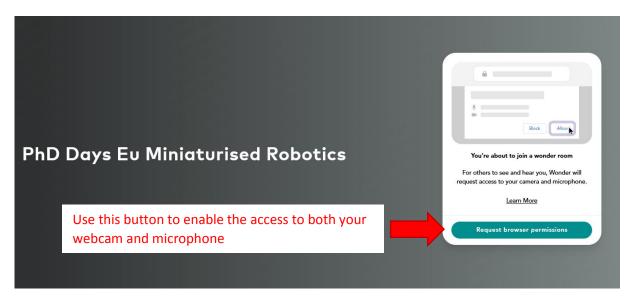
You will come back to general room on ZOOM, where the following slide will appear:



The networking event will take place on Wonder.me at:

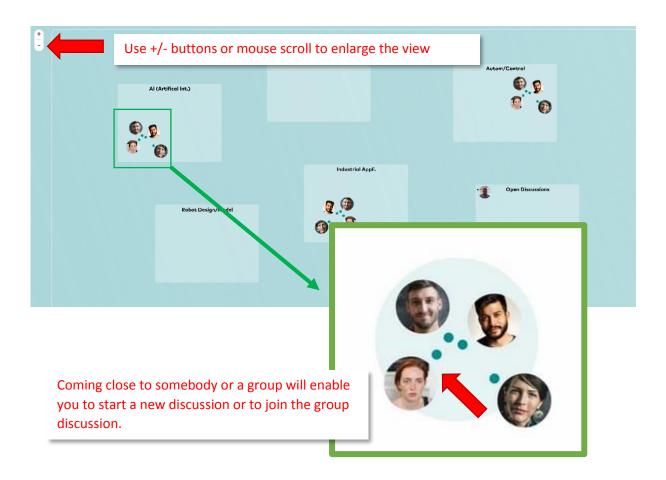
https://www.wonder.me/r?id=e25f4c44-e015-463e-a312-aa544505bb5d

Following this link you will launch Wonder.me platform



You should use the button on your right to enable the access to both your webcam and your microphone.

Afterwards, you will arrive in the virtual lobby. You may move your avatar in the lobby. When you come close to somebody or to a group and it will start a new discussion or to join the group discussion.



A tutorial of Wonder.me is available on https://www.youtube.com/watch?v=5uiK0KrQ0_4&t=5s

At the end of the networking session, a message will invite you to join again ZOOM for the second poster session:

https://zoom.us/j/94551614426?pwd=dXdZd3VBdHJBN3VhbXBlSjh3V3crdz09